

PRESENTS


A PREMIUM HAND TOOL LINE

EQUIVELANT TO

PROTO SK ARMSTRONG

But WITHOUT THE HIGH PRICE







URREA

INTRODUCTION TO ORGANIZATION AND STORAGE

In any job where you need to extend your tools' useful life, keep them in order, and keep them safe and secure, you need the right tool organization and storage equipment.

In this section of the URREA Tool Catalog you will find tool storage solutions to suit every need, increasing your productivity by putting the right tool in reach every time. Our broad line includes:

- · Mobile and fixed cabinets
- Utility carts
- Metal and plastic boxes
- · Tool cases and other organizers

The principle benefits of having a good tool organization and storage system are:

- They keep your tools in order, safe and secure.
- They make your work environment more organized, safe, and productive.
- They make it easier to transport your tools.

The URREA Organization and Storage System

 URREA cabinets are available in 3 different versions: URREA Super Duty, URREA Heavy Duty and URREA.



for super-duty use.



for heavy-duty use.



for industrial use.

Cabinets for super-duty work.



- State-of-the-art smart design.
- Its components make it extremely strong to withstand hard work.
- Equipped with maximum security systems.
- Excellent comfort and maneuverability.

· Cabinets for heavy-duty use.

A SERVICIO



 Offers a wide variety and breadth of product line, with more than 50 options (cabinets, boxes, and cases), each designed to meet a specific need.

 Various designs are grouped and combined in practical sliding drawers, metal boxes, or plastic boxes.

Their finely engineered systems, such as sliding drawers and locking wheels, provide the user with maximum safety.

 The materials used to make them are carefully selected and comply with the strictest quality standards, giving them superior strength and load capacity.

They are assembled with the highest precision, to give them the best combination of strength and durability for heavy-duty use.

 Drawers and boxes have locking covers to keep your tools safe.

 All URREA boxes and cabinets have a tough, high-quality, corrosion-resistant baked-on paint finish. For FOD applications we recommend plastic boxes and vinyl cases,

with no coatings that might flake off.

 Compliant with American and European domestic and international standards. - Specially designed safety systems to reliably protect your tools

- Smooth operation of trays and drawers in this unique design.

- High storage and load capacity.

· Cabinets for industrial use.



 Made of high-quality sheet metal, reinforced for extra strength.

- Safety covers.
- Practical sliding drawers with stops make it easier to locate tools in the bottom of the drawer.

The information presented in this section is organized as follows:

- Quick selection guide
- Detailed product specifications.
 - Safety recommendations.







QUICK SELECTION GUIDE FOR ORGANIZATION AND STORAGE URRER



								CABINE	TS											BOXES		
				MOBILI	E	II	ITEGRAT	ED			FIXED					LITY RTS		PLAST	IC AND		FOR DRILL	MULTI- Purpose
			100	_	507			1							07.						BITS	7 0111 002
						1																
-	-			≡	4						8				r			Qin			ů.	
	3		·		4										7	-			bī		-	
==	7		10.50	-		- 1																
1111			\sim	SIPER BETT EXTRI PESADO		\sim			\sim	STPER METTY EXTRA PESSAGE		BEAVY BUTTO USO PERADO			STPER BUTTY EXTRA PEXADO				\sim	\sim	\sim	\sim
CODE	DRAWERS 3	SIZE 26 1/2" x 14" x 45"	<u>E</u>	62	63	64	65	66	66	67	68	68	69	70	71	72	72	72	73	74	75	76
9957B 9993B		26 1/2" x 18 1/8" x 36 5/8"	П																			
9958B		41" x 19 1/8" x 37 1/2"																				
9957 9956		26 1/2" x 18" x 30 1/4" 26 1/2" x 18" x 41 3/16"																				
9996	7	26 1/2" x 18" x 41 3/16"																				
9997	9	26 1/2" x 18" x 41 3/16"																				
9959 44112		26 1/2" x 18" x 41 3/16" 33 3/4" x 19 3/4" x 30"																				
44111	3	26 1/2" x 18" x 2 1/4"																				
44110		26 1/2" x 18" x 27 11/16"																				
44129 44121		22" x 12" x 31 3/16" 22" x 12" x 39 11/16"																				
44136		26 1/2" x 14" x 45"																				
9992		22" x 13" x 11"																				
9994B 9954B		26 1/8" x 12 1/8" x 15 7/16" 26 1/8" x 12 1/8" x 15 7/16"																				
9995B		40 1/2" x 16" x 19 3/16"																				
9993		26" x 12" x 15 1/2"																				
9993PRO 44103		26" x 12" x 15 1/2" 20 1/2" x 8 9/16" x 12"																				
44104	6	26" x 12" x 15 3/16"																				
44116		26" x 12" x 19 1/2"																				
44106 9982		26" x 12" x 11 1/2" 27" x 15" 86"																				
9983		30" x 16" x 35"																				
9980 9981		30" x 18" x 38 1/2" 33 1/4" x 17 3/4" x 37 9/16"																				
44180		30" x 16" x 35"																				
D61		20" x 11" x 8 5/8"																				
D71		23" x 11" x 8 5/8" 11 13/16" x 6 5/16" x 5 11/16"																				
D1 D2		14 3/16" x 6 5/16" x 6 7/8"																				
D3		16 1/8" x 7 5/16" x 7 1/2"																				
D4		17 15/16" x 7 11/16" x 7 11/16" 20 1/16" x 7 7/8" x 7 7/8"																				
D5 D6		20 1/16" x 8 11/16" x 9 7/16"																				
D7		24 5/8" x 9 5/8" x 9 5/8"																				
D8 9903		23 3/4" x 10" x 11 1/8" 23" x 10 2/4" x 13 2/4"																				
9903		19 5/8" x 10 7/8" x 10 7/16"																				
9921		25 1/2" x 10 7/8" x 10 7/16"																				
9922 9900		14.125" x 11.43" x 7.625" 14 1/2" x 7 1/2" x 5 1/4"																		Н		
9901		20 1/4" x 8 7/8" x 8 3/8"																				
9902		23" x 11 3/8" x 10 1/2"																				
4076 4077		5 3/4" x 4 3/8" x 3/4" 7" x 4 3/8" x 1 5/8"																			Н	
4078		6 3/16" x 4 3/8" x 1 3/8"																			ш	
4079		7 5/8" x 4 3/8" x 2 1/8"																				
4019 4029		12 5/8" x 11 13/16" x 2 3/16" 9 1/16" x 5 11/16" x 1 5/8"																				Н
4075		5 1/2" x 4 1/8" x 1"																				
4725		9 5/8" x 4 15/16" x 1 7/16"																				
5396 5493		17 15/16" x 4 3/4" x 4 3/4" 15 5/32" x 6 11/16" x 1 15/16"																				н
5495		19 1/2" x 8 21/32" x 1 15/16"																				
5496		18 11/16" x 5 11/16" x 3 9/16"																				
5696 5896	l	23 5/8" x 9 1/4" x 3 9/16" 35 5/16" x 30" x 4 1/2"																				
3030		55 5/10 X 00 X 7 1/L			1																	





Features:

- 1. These type of cabinets lets you organize and store your tools easily, quickly, and very safely. Because it rolls, you can easily transport your tools and equipment anywhere you need them.
- 2. URREA Super Duty mobile cabinets have a tough double-wall construction that makes them stronger and prevents structural failure.
- **3.** High load capacity in all versions:
 - a) URREA Super Duty = 1,220 lbs (maximum load)
 - b) URREA Heavy Duty = 500 lbs (maximum load)
 - c) URREA = 242.29 lbs (maximum load)
- **4.** Fabricated with reinforced sheet metal:
 - a) URREA Super Duty (extra-heavy-duty use) 18-gauge sheet metal on sides, top, base, and drawers.
 - b) URREA Heavy Duty (heavy-duty service): 18-gauge sheet metal on sides, top, base, and drawers.
 - c) URREA (general use): 20-gauge sheet metal on sides, top, base, and drawers.
- 5. All of our cabinets have sliding drawer systems for superior safety and comfort. a) URREA Super Duty and URREA Heavy Duty: Cabinets are equipped with smooth-action professional laminated rails designed to support heavy loads.
- **6.** Fully extendable sliding drawers for quick and easy access to tools stored in the bottom.
- **7.** Drawers have T-shaped front design, making them 25% stronger.
- 8. Drawers have high load capacity for storing and organizing a wide range of tools. a) URREA Super Duty: 50-lb load per drawer. b) URREA Heavy Duty: 50-lb load per drawer. b) URREA: 25-lb load per drawer.
- 9. Rubber wheels for safe, smooth movement of the cabinet. a) URREA Super Duty: 5" x 2" rubber wheels mounted on 14-gauge tracks for higher load capacity. b) URREA Heavy Duty: 4.48" x 1.49" rubber wheels. c) URREA: 4" x 2".
- Excellent maneuverability, because one pair of wheels is fixed while the other two wheels can rotate 360 degrees independently.
- **11.** Maximum safety provided by the braking system on the rotating wheels.
- 12. The paint coating, specially formulated to protect and last under the most extreme conditions, is itself applied using a special process that prevents environmental contamination, making it a top-quality product in every aspect.
- **13.** Safety closure holds drawers and top closed.
- **14.** Reversible key locking system is secure and easy to operate.
- **15.** Metal safety bar is hidden in the cabinet's structure.
- Tubular handle makes the cabinet easy to guide when it is moved.
- **17.** Some models also include a storage area for large-sized tools or equipment.







URREA

MOBILE CABINETS

2

9957B

3 DRAWERS

BALL BEARING MOBILE CABINET SUPER DUTY 26 1/2" x 18 1/8" x 36 5/8"



DESCRIPTION	WIDT	Н	DEP.	TH	HEIGI	HEIGHT			
	in	mm	in	mm	in	mm			
TOTAL	26 1/2"	674	18 1/8"	459	32 1/8	815			
WITH WHEELS	26 1/2"	674	18 1/8"	459	36 5/8	930			
AREA DE PANEL	23 11/25"	595	17 53/57"	455	12 16/25	321			
2 DRAWERS	22 3/8"	569	16 1/2"	419	3 1/8	79			
1 DRAWER	22 3/8"	569	16 1/2"	419	4 1/4	107			
△ I △ WEIGHT			39 Kg / 86 lb	IS					
TOTAL STORAGE	7919 INCHES ³								
CAPACITY	129774 CENTIMETERS ³								

- · Tri-channel construction provides extra strength and durability
- Full-extension ball-bearing slides on all drawers for complete tool access
- Heavy-duty push handle for ease in maneuvering
- Keyed locks with internal lock bars to secure tools
- Easy-grip, over-molded keys
- 4.5" strong casters for ease in maneuvering



Full Extension Ball Bearing Slides

SUPER DUTY





9993B

4 DRAWERS

BALL BEARING MOBILE CABINET SUPER DUTY 26 1/2" x 18 1/8" x 37 3/16"

DALL BLANING WODILL	CADINLI SUF	LI DU	11 ZU 1/Z X 10	1/U A	JI J/ IU INDUS	TRIAL
DESCRIPTION	WIDT	Н	DEPT	Ή	HEIGH	Г
	in	mm	in	mm	in	mm
TOTAL	26 1/2"	674	18 1/8"	459	32 1/8"	815
WITH WHEELS	26 1/2"	674	18 1/8"	459	37 3/16"	945
1 DRAWER	22 3/8"	568	16 1/2"	418	2"	51
1 DRAWER	22 3/8"	568	16 1/2"	418	3 1/8"	78
1 DRAWER	22 3/8"	568	16 1/2"	418	6 5/16"	161
1 DRAWER	22 3/8"	568	16 1/2"	418	9 9/16"	243
△ [△ WEIGHT			43 kg / 94 lbs			
TOTAL STORAGE			7718 INC	HES ³		
CAPACITY			126470 CENT	IMETER	S ³	

- Tri-channel construction provides extra strength and durability
- Full-extension ball-bearing slides on all drawers for complete tool access
- Heavy-duty push handle for ease in maneuvering
- Keyed locks with internal lock bars to secure tools
- Easy-grip, over-molded keys
- 4.5" strong casters for ease in maneuvering



Full Extension Ball Bearing Slides







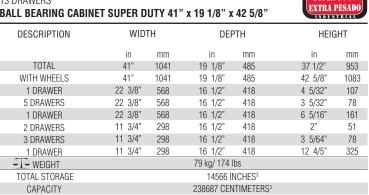


INDUSTRIAL SUPER DUTY

9958B

13 DRAWERS

BALL BEARING CABINET SUPER DUTY 41" x 19 1/8" x 42 5/8"



- Tri-channel construction provides extra strength and durability.
- · Full-extension ball-bearing slides on all drawers for complete tool access.
- Heavy-duty push handle for ease in maneuvering.
- . Keyed locks with internal lock bars to secure tools.
- · Easy-grip, over-molded keys.
- 4.5" strong casters for ease in maneuvering.



Full Extension Ball Bearing Slides

INDUSTRIAL

SUPER DUTY EXTRA PESADO



9957

3 DRAWERS

MOBILE CABINET SUPER DUTY 26 1/2" x 18" x 30 1/4"

DESCRIPTION	WIDT	Ή	DEF	PTH	HEIGI	HEIGHT			
	in	mm	in	mm	in	mm			
TOTAL	26-1/2"	673	18"	457	29-3/16"	742			
WITH WHEELS	26-1/2"	673	18"	457	30-1/4"	768			
2 DRAWERS	22-3/8"	568	16-3/8"	417	3-1/8"	78			
1 DRAWER	22-3/8"	568	6-3/8"	161					
COMPARTMENT	26-1/2"	648	16-1/2"	419	10-5/8"	270			
Δ]Δ LBS.			90).3					
TOTAL STORAGE	9,518 INCHES ³								
CAPACITY	156,005 CENTIMETERS 3								

- 5" x 2" wheels in 14-gauge channels for greater load capacity
- Its 902-mm (35.5") height is perfect for low-clearance areas.
- Storage area for large-sized tools with separate closure.
- 50-lb capacity per drawer
- Tubular side handle.
- 18-gauge sheet metal on sides, top, base, and drawers.



9956

5 DRAWERS

MOBILE CABINET SUPER DUTY 26 1/2" X 18" X 41 3/16"

		•						
DESCRIPTION	WIDTH		DEP	DEPTH		HT		
	in	mm	in	mm	in	mm		
TOTAL	26 1/2"	673	18"	457	35 1/2"	905		
WITH WHEELS	26 1/2"	673	18"	457	41 3/16"	1048		
4 DRAWERS	22 5/16"	568	16 5/16"	417	3 1/8"	78		
1 DRAWER	22 5/16"	568	16 5/16"	417	6 5/16"	161		
COMPARTMENT	25 1/2"	648	16 1/2"	419	10 5/8"	270		
Δ]Δ LBS.	112.3							
TOTAL STORAGE	11,780 INCHES ³							
CAPACITY	193,090 CENTIMETERS 3							

- Storage area for large-sized tools with separate closure.
- 50-lb capacity per drawer.
- Tubular side handle.
- 5" x 2" wheels in 14-gauge channels for greater load capacity.
- 18-gauge sheet metal on sides, top, base, and drawers.









URREA

9996

7 DRAWERS

MOBILE CABINET SUPER DUTY 26 1/2" X 18" X 41 3/16"



DESCRIPTION	WIDT	Ή	DEP	TH	HEIG	HEIGHT			
	in	mm	in	mm	in	mm			
TOTAL	26 1/2"	673	18"	457	35 1/2"	905			
WITH WHEELS	26 1/2"	673	18"	457	41 3/16"	1048			
1 DRAWER	22 5/16"	568	16 5/16"	417	4 1/8"	106			
4 DRAWERS	22 5/16"	568	16 5/16"	417	3 1/8"	78			
2 DRAWERS	22 5/16"	568	16 5/16"	417	6 5/16"	161			
Δ[Δ LBS.			125	5.6					
TOTAL STORAGE	10,696 INCHES ³								
CAPACITY	175,311 CENTIMETERS ³								

- 5" x 2" wheels in 14-gauge channels for greater load capacity.
- 50-lb capacity per drawer.
- Tubular side handle.
- 18-gauge sheet metal on sides, top, base, and drawers.



9997

9 DRAWERS

MOBILE CABINET SUPER DUTY 26 1/2" X 18" X 41 3/16"



DESCRIPTION	WIDT	Ή	DEP	TH	HEIGHT				
	in	mm	in	mm	in	mm			
TOTAL	26 1/2"	673	18"	457	35 1/2"	905			
WITH WHEELS	26 1/2"	673	18"	457	41 3/16"	1048			
2 DRAWERS	10 5/8"	270	16 5/16"	417	4 1/8"	106			
2 DRAWERS	10 5/8"	270	16 5/16"	417	3 1/8"	78			
3 DRAWERS	22 5/16"	568	16 5/16"	417	3 1/8"	78			
2 DRAWERS	22 5/16"	568	16 5/16"	417	6 5/16"	161			
△Ţ△ LBS.		134.4							
TOTAL STORAGE		11,153 INCHES 3							
CAPACITY		182.764 CENTIMETERS 3							

- 50-lb capacity per drawer
- 5" x 2" wheels in 14-gauge channels for greater load capacity
- 4 different drawer sizes
- Tubular side handle.
- 18-gauge sheet metal on sides, top, base, and drawers.



9959

12 DRAWERS





DESCRIPTION	WIDT	WIDTH		TH	HEIG	HEIGHT				
	in	mm	in	mm	in	mm				
TOTAL	26 1/2"	673	18"	457	35 1/2"	905				
WITH WHEELS	26 1/2"	673	18"	457	41 3/16"	1048				
4 DRAWERS	6 11/16"	170	16 5/16"	417	2"	50				
1 DRAWERS	6 11/16"	170	16 5/16"	417	4 1/8"	106				
6 DRAWERS	22 5/16"	568	16 5/16"	417	3 1/8"	78				
1 DRAWERS	22 5/16"	568	16 5/16"	417	6 5/16"	161				
△T△ LBS.		145.4								
TOTAL STORAGE		10,457 INCHES ³								
CAPACITY	171,393 CENTIMETERS ³									

- 5" x 2" wheels in 14-gauge channels for greater load capacity
- Tubular side handle.
- Top center drawer with separate cover
- Four different drawer sizes
- 18-gauge sheet metal on sides, top, base, and drawers.







44112

3 DRAWERS

MOBILE CABINET 33 3/4" X 19 3/4" X 30"



DESCRIPTION	WIDTH		DEF	PTH	HEIGHT				
	in	mm	in	mm	in	mm			
TOTAL	33 3/4"	855	19 3/4"	500	30"	765			
WITH WHEELS	33 3/4"	855	19 3/4"	500	34 1/4"	871			
2 DRAWERS	22"	561	16 3/4"	426	4"	102			
1 DRAWER	22"	561	16 3/4"	426	2"	49			
PANEL AREA	23 1/4"	592	17 1/4"	437	14"	352			
△T△ LBS.			6	9					
TOTAL STORAGE	9,368 INCHES ³								
CAPACITY	153,513 CENTIMETERS 3								

- Large molded top with compartments for convenient storage of small parts and cord wrap
- Wrap-around bumper provides protection for other surfaces in work shop
- Pegboard sides with four hooks for hanging tools
- Smooth-action full-extension drawer slides
- 4x2-inch (101.6 x 50.8 mm) casters allow easy maneuvering
- External lock bar provides visible security
- Two 4-inch (102 mm) drawers, one 2-inch (51 mm) drawer and bulk-storage area for large tools and supplies



44111

3 DRAWERS

MOBILE CABINET 26 1/2" X 18" X 27 1/4"



DESCRIPTION	WIDTH		DEF	TH	HEIG	HEIGHT			
	in	mm	in	mm	in	mm			
TOTAL	26 1/2"	673	18"	457	27-1/4"	704			
1 DRAWER	22 1/8"	561	12-3/4"	324	2"	50			
2 DRAWERS	22 1/8"	561	12-3/4"	324	4"	102			
COMPARTMENT	25 1/2"	648	16-1/2"	419	12-5/16"	314			
△T△ LBS.			55	i.1					
TOTAL STORAGE	9,604 INCHES ³								
CAPACITY	157,403 CENTIMETERS ³								

- Large storage area for loose tools.
- 4" x 2" rubber wheels.
- Outer cover for greater security.
- 25-lb capacity per drawer
- 20-gauge sheet metal on sides, top, base, and drawers.



44110

5 DRAWERS

MOBILE CABINET 26 1/2" X 18" X 27 11/16"



INOBIEE ONBINE: EO 17	- X 10 X	_,, .	•						
DESCRIPTION	WID	ГН	DEP	TH	HEIGHT				
	in	mm	in	mm	in	mm			
TOTAL	26 1/2"	673	18"	457	27 11/16"	704			
1 DRAWER	22 1/8"	561	16 11/16"	426	2"	50			
2 DRAWERS	22 1/8"	561	16 11/16"	426	4"	102			
2 DRAWERS	22 1/8"	561	16 11/16"	426	6 1/8"	156			
△T△ LBS.	67.2								
TOTAL STORAGE	8,234 INCHES 3								
CAPACITY	134,958 CENTIMETERS ³								

- Different drawer heights for better organization.
- 4" x 2" rubber wheels.
- Outer cover for greater security.
- 25-lb storage capacity per drawer
- 20-gauge sheet metal on sides, top, base, and drawers.









INTEGRATED MOBILE CABINETS

2

44129

3 DRAWERS

INTEGRATED MOBILE CABINET 22" X 12" X 31 3/16"



DESCRIPTION	WIDTH		DEP	TH	HEIGH	ΗT		
	in	mm	in	mm	in	mm		
TOTAL	22"	559	12"	305	27 11/16"	706		
WITH WHEELS	22"	559	12"	305	31 3/16"	794		
TOP SECTION	21 1/2"	546	11 1/2"	292	3 1/4"	83		
1 DRAWER	18 1/8"	460	10 11/16"	273	2"	50		
2 DRAWERS	18 1/8"	460	10 11/16"	273	4"	102		
PANEL SECTION	21 1/2"	546	10 1/2"	267	12 5/16"	314		
ΔΙΔ LBS.			38.	1				
TOTAL STORAGE			6,010 IN	ICHES ³				
CAPACITY	98,486 CENTIMETERS ³							

- Combination of top box and three-drawer mobile cabinet with large storage area.
- 3" x 1" wheels for moving the mobile cabinet.
- Inset handles for easy handling of the mobile cabinet.
- 25-lb load capacity per drawer
- 20-gauge sheet metal on sides, top, base, and drawers.



44121

5 DRAWERS

INTEGRATED MOBILE CABINET 22" X 12" X 39 11/16"



DESCRIPTION	WIDTH		DEP	DEPTH		HEIGHT	
	in	mm	in	mm	in	mm	
TOTAL	22"	559	12"	305	36-3/16"	919	
WITH WHEELS	22"	559	12"	305	39-11/16"	1010	
TOP SECTION	21-1/2"	546	11-1/2"	292	3-1/4"	83	
2 DRAWERS	18-1/8"	460	10-11/16"	273	2"	50	
2 DRAWERS	18-1/8"	460	10-11/16"	273	4"	102	
1 DRAWER	18-1/8"	460	10-11/16"	273	6-1/8"	156	
PANEL SECTION	21-1/2"	546	10-1/2"	267	12-5/16"	314	
△T△ LBS.	52.0						
TOTAL STORAGE			7,441 IN	ICHES ³			
CAPACITY			121,936 CEN	ITIMETERS :	3		

- Combines the advantages of a 5-drawer top box with the convenience of a mobile cabinet in your storage area.
- 3" x 1" wheels for better movement.
- 25-lb capacity per drawer
- 20-gauge sheet metal on sides, top, base, and drawers.







44136

6 DRAWERS

INTEGRATED MOBILE CABINET 26 1/2" X 14" X 45"



DESCRIPTION	WIDTH		DEP	DEPTH		HEIGHT			
	in	mm	in	mm	in	mm			
TOTAL	26 1/2"	673	14"	356	40 1/2"	1029			
WITH WHEELS	26 1/2"	673	14"	356	45"	1143			
TOP SECTION	22"	559	12"	305	13 3/16"	334			
TOP BOX SECTION	21 1/2"	546	11 1/2"	298	3 1/4"	83			
4 DRAWERS	18 1/8"	460	10 11/16"	273	2"	51			
BOTTOM SECTION	26 1/2"	673	14"	356	27 11/16"	704			
WITH WHEELS	26 1/2"	673	14"	356	32 1/2"	826			
2 DRAWERS	22 1/8"	561	12 11/16"	324	4"	102			
PANEL SECTION	25 1/2"	648	12 1/2"	318	14 1/2"	368			
△T△ LBS.		70.0							
TOTAL STORAGE		8,153 INCHES ³							
CAPACITY			134,095 CEN	ITIMETERS	3				

- . Top box and mobile cabinet shipped in the same box.
- 4-drawer top box and 2-drawer mobile cabinet with large storage area.
- · Locks on box and mobile cabinet for greater security.
- · Adjustable dividers in the mobile cabinet drawers.
- . The box bolts to the mobile cabinet for greater safety.
- Plastic 4" x 2" wheels offer maneuverability on rough floors.
- · Large storage area in the base of the mobile cabinet for loose parts and/or equipment.
- . 25-lb storage capacity per drawer
- . 20-gauge sheet metal on sides, top, base, and drawers.



URREA

FIXED CABINETS

Features:

- 1.- Combining fixed with mobile cabinets lets you extend or enlarge your organization system and protect your tools as your needs increase.
- 2.- Modular fit with dimensions to match other organization and storage systems such as mobile cabinets, with no need for special installation.
- 3.- Made of high-gauge sheet metal for greater strength and durability.
- **4.-** Specially formulated paint coating protects the cabinet's appearance and prevents
- **5.-** Smooth-action professional laminated rails designed to support heavy loads.
- **6.-** Reinforced aluminum side handles.
- 7.- High-security locks.
- 8.- All of our cabinets have a sliding drawer system for extra safety and ease of opera
 - a) URREA Super Duty and URREA Heavy Duty cabinets are equipped with smooth-action professional laminated rails designed to support heavy loads.
- 9.- Fully extendable sliding drawers for quick and easy access to tools stored in the
- 10.-Drawers have T-shaped front design, making them 25% stronger.



TOP CABINETS

9992

2 DRAWERS

TOP CABINET SUPER D	OUTY 22" X	X 13" X 11"			INDUST	FRIAL	
DESCRIPTION	WI in	WIDTH in mm		PTH mm	HEIG in	HT mm	
TOTAL	22"	558	13"	330	11"	279	
COMPARTMENT	22"	558	13"	330	2 3/4"	70	
2 DRAWERS	22"	558	13"	330	2 9/16"	65	
$\Delta T \Delta$ LBS.			5	7.3			
TOTAL STORAGE	3,146 INCHES ³						
CAPACITY		51	1,562.9 CE	NTIMETERS 3			

- 50-lb load capacity per drawer
- Cabinet body made of 18-gauge sheet metal and drawers of 20-gauge (front, sides, and bottom).



INDUSTRIAL SUPER DUTY



FIXED CABINETS

URREA

9994B

4 DRAWERS

BALL BEARING TOP CABINET SUPER DUTY 26 1/8" x 12 1/8" x 15 7/16"



DESCRIPTION	WIDTH		DEP	TH	HEIO	HEIGHT		
	in	mm	in	mm	in	mm		
TOTAL	26 1/8"	663	12 1/8"	307	15 7/16"	392		
UPPER SECTION	26'	660	11 7/8"	302	4 1/4"	106		
3 DRAWERS	22 3/8"	569	10 3/4"	274	2"	51		
1 DRAWER	22 3/8"	569	10 3/4"	274	3 1/8"	79		
△ A LBS.			45	5				
TOTAL STORAGE	57466 CENTIMETERS ³							
CAPACITY	3507 INCHES ³							

- Tri-channel construction provides extra strength and durability.
- Full-extension ball-bearing slides on all drawers for complete tool access.
- Divided top tray in chest to store most needed hand tools.
- Easy-grip, over-molded keys.



Full Extension Ball Bearing Slides





9954B

6 DRAWERS

BALL BEARING TOP CABINET SUPER DUTY 26 1/8" x 12 1/8" x 15 7/16"



DESCRIPTION	WIDTH		DEP.	TH	HEIG	HEIGHT		
	in	mm	in	mm	in	mm		
TOTAL	26 1/8"	663	12 1/8"	307	15 7/16"	392		
UPPER SECTION	26"	660	11 7/8"	302	4 1/4"	109		
3 DRAWERS	6 3/4"	170	10 25/32"	274	2"	51		
2 DRAWERS	22 3/8"	569	10 25/32"	274	2"	51		
1 DRAWER	22 3/8"	569	10 25/32"	274	3 1/8"	79		
Δ]Δ LBS.	47							
TOTAL STORAGE	56675 CENTIMETERS ³							
CAPACITY			3458 IN	CHES ³				

- Tri-channel construction provides extra strength and durability.
- Full-extension ball-bearing slides on all drawers for complete tool access.
- Divided top tray in chest to store most needed hand tools.
- · Easy-grip, over-molded keys.



Full Extension Ball Bearing Slides

SUPER DUTY

XTRA PESADO





9995B

9 DRAWERS

BALL BEARING TOP CABINET SUPER DUTY 40 1/2" x 16" x 19 3/16"

DESCRIPTION	WIDTH		DEP	DEPTH		HEIGHT	
	in	mm	in	mm	in	mm	
TOTAL	40 1/2"	1029	16"	406	19 3/16"	503	
UPPER SECTION	40"	1016	15 3/16"	402	4 1/4"	108	
3 DRAWERS	6 3/4"	170	14 11/16"	373	3 5/64"	78	
1 DRAWER	22 3/8"	568	14 11/16"	373	3 5/64"	78	
2 DRAWERS	22 3/8"	568	14 11/16"	373	4 3/16"	106	
2 DRAWERS	11 3/4"	298	14 11/16"	373	5 1/4"	133	
1 DRAWER	11 3/4"	298	14 11/16"	373	5 1/4"	133	
Δ]Δ LBS.	121						
TOTAL STORAGE			108501 CEN	TIMETERS	3		
CAPACITY			6621 IN	CHES ³			

- · Tri-channel construction provides extra strength and durability
- Full-extension ball-bearing slides on all drawers for complete tool access
- Divided top tray in chest to store most needed hand tools.
- · Easy-grip, over-molded keys.



Full Extension Ball Bearing Slides









FIXED CABINETS

SUPER DUTY

EXTRA PESADO

9993

6 DRAWERS

TOP CABINET SUPER DUTY 26" X 12" X 15 1/2"

			1 —				
DESCRIPTION	WIDT	Ή	DEP.	TH	HEIGI	HT	
	in	mm	in	mm	in	mm	
TOTAL	26"	660	12"	305	15-1/2"	391	
COMPARTMENT	25-3/4"	654	11-3/4"	299	4-1/2"	113	
3 DRAWERS	6-11/16"	170	10-10/16"	274	2"	50	
2 DRAWERS	22-5/16"	568	10-10/16"	274	2"	50	
1 DRAWER	22-5/16"	568	10-10/16"	274	3-1/8"	78	
Δ]Δ LBS.			46	.3			
TOTAL STORAGE	3,467 INCHES ³						
CAPACITY			56,830 CEN	TIMETERS 3			

- Inside tool-holding tray.
 Aluminum reinforcement to support the top cover.
- · Reinforced aluminum handles.
- · Safety plate on the top cover
- Cabinet body made of 18-gauge sheet metal and drawers of 20-gauge (front, sides, and bottom).





6 drawers URREA Super Duty top cabinet 66 x 30.5 x 39.1 cm


Without a doubt the perfect complement to your mobile cabinet when you need to expand your organization and storage system; very useful when you need an organized set of tools always ready to use, but don't need to move them around. Strict selection of the components and materials used to make them allows us to offer you safety, strength, and durability in these cabinets.

9993PRO

6 DRAWERS

TOP CABINET HEAVY DUTY 26" X 12" X 15 1/2"

DESCRIPTION	WIDTH		DEP	TH	HEIGI	HEIGHT		
	in	mm	in	mm	in	mm		
TOTAL	26"	660	12"	305.0	15 1/2"	391		
COMPARTMENT	25 3/4"	654	11 3/4"	299.0	4 1/2"	113		
3 DRAWERS	6 11/16"	170	10 11/16"	274.0	2"	50		
2 DRAWERS	22 5/16"	568	10 11/16"	274.0	2"	50		
1 DRAWER	22 5/16"	568	10 11/16"	274.0	3 1/8"	78		
△T△ LBS.			46	5.3				
TOTAL STORAGE	3,467 INCHES ³							
CAPACITY			56,830 CEN	ITIMETERS 3				



- · Safety plate on drawer and top cover
- Cabinet body made of 18-gauge sheet metal and drawers of 20-gauge (front, sides, and bottom).



44103

3 DRAWERS

TOP CABINET 20 1/2" X 8 9/16" X 12"

DESCRIPTION	WIDTH		DEF	DEPTH		HEIGHT	
	in	mm	in	mm	in	mm	
TOTAL	20 1/2"	522	8 9/16"	217	12"	303	
3 DRAWERS	17 13/16"	452.4	7 1/2"	188.5	2 1/8"	54	
ΔΙΔ LBS.			1	9			
TOTAL STORAGE	1,555.13 INCHES ³						
CAPACITY	25,494 CENTIMETERS ³						

- . Three full-extension drawers for organization and easy access.
- Generous top storage area.
- Fully lockable chest for security.
- Comfort-grip handle for easy lifting and moving.
 Dual heavy-duty rust-resistant latches.



INDUSTRIAL







FIXED CABINETS

44104

6 DRAWERS

TOP CABINET 26" X 12" X 15 3/16"



	, -							
DESCRIPTION	WIDTH		DEPTH		HEIGHT			
	in	mm	in	mm	in	mm		
TOTAL	26"	660	12"	305	15 3/16"	387		
COMPARTMENT	25 3/4"	654	11 3/4"	298	3 1/4"	83		
3 DRAWERS	6 5/8"	170	10 11/16"	273	2"	50		
2 DRAWERS	22 1/8"	561	10 11/16"	273	2"	50		
1 DRAWER	22 1/8"	561	10 13/16"	273	4"	102		
△T△ LBS.	34.1							
TOTAL STORAGE	3,312 INCHES ³							
CAPACITY			54,274 CEN	TIMETERS 3				



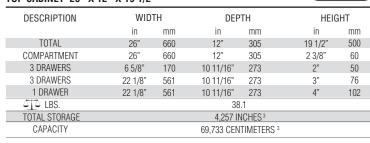
- · Inset handles in the box for easy handling.
- Outer cover for greater security.
- · 25-Ib storage capacity per drawer
- Cabinet body made of 20-gauge sheet metal and drawers of 22-gauge (front, sides, and bottom).



44116

7 DRAWERS

TOP CABINET 26" X 12" X 19 1/2"





- · Inset handles in the box for easy handling.
- · Outer cover for
- greater security. • 25-lb storage
- capacity per drawer · Cabinet body made of 20-gauge sheet metal and drawers of 22-gauge (front, sides, and bottom).



INTERMEDIATE CABINET

44106

3 DRAWERS

INTERMEDIATE CABINET 26" X 12" X 11 1/2"

DESCRIPTION	WIDTH		DEP.	TH	HEIG	HEIGHT		
	in	mm	in	mm	in	mm		
TOTAL	26"	660	12"	304	11 1/2"	292		
2 DRAWERS	22"	558	10 13/16"	274	2"	50		
1 DRAWER	22"	558	10 13/16"	274	4"	101		
$\Delta T \Delta$ LBS.	25.0							
TOTAL STORAGE	1,892 INCHES ³							
CAPACITY	31,009.8 CENTIMETERS 3							

• Cabinet body made of 20-gauge sheet metal and drawers of 22-gauge (front, sides, and bottom).

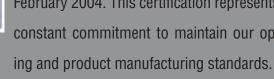


• 25-lb load capacity per drawer

qualitystartswith U



URREA Professional Tools received the ISO 9000 certification in November 1998 updated to ISO 9001: 2000 certification in February 2004. This certification represents our constant commitment to maintain our operat-





Visit our website: www.urrea.com







UTILITY CARTS

UTILITY CARTS

9982

SMALL FOLDING CART SUPER DUTY 27" X 15" X 86"



CODE	LEN	GTH	WID	TH	HEIG	HT	SHEET METAL GAUGE	272
	in	mm	in	mm	in	mm		lbs
9982	27"	700	15"	400	86"	900	20	44.5

- Exclusive easy-to-store design folds down to a height of 19 inches.
- Tough roomy tray holds tools from the upper compartments when the cart is folded.
- Chrome-plated tubular rails for better appearance and sliding action of top trays.



 Safety: On the highest shelf of small utility cart 9982, there is a safety catch which (if engaged) keeps the trays from falling.



 Movement: Wheels are made of rubber with a double ball bearing system and guards to protect against dust and mop strings. Two wheels can swivel.



 Efficiency: The wheels that swivel have foot-activated locks for quicker action on just one contact surface.



Small utility cart 9982 has two posts located on the ends of its body for easier movement; together with its smooth, solid wheel action, they make the cart quick and easy to move. When small utility cart 9982 is unfolded, you can access its multiple trays and the drawer located at the bottom of the cart, giving you the best mobile organization. You can also adjust the space between them.

100% functional: Small utility cart 9982 has a tray-based system that holds and organizes tools. With this system, you can use 1, 2, or all 3 trays at once. When they're closed, releasing the main lock lets you lift the first tray, and the reinforced chain system will lift the other trays (depending on the height). This gives you a mobile organizer whose main advantage is putting the tool you need in the place where you need to use it.

URREA's small utility cart 9982 goes wherever you do.











Code 9982

URREA Super Duty folding utility cart with 69 x 36 x 67 cm tray

An indispensable part of every shop, offering versatility for all types of jobs such as: transporting, organizing, and using it like a work table. The feature that makes it really special is its folding system, which lets you store it in a very small space when you don't need it; definitely an important tool for installing in your workplace.





UTILITY CARTS

Features:

- 1.- These carts are very versatile: they can transport tools, pieces of machinery, or parts to be repaired or replaced, and can also be used as a work table.
- 2.- The top cover and center shelf (tray type) keep objects from sliding and falling off while the cart is moving.
- **3.-** Tubular handle makes the cart easy to handle.
- **4.-** Wheel braking system for complete safety with any task.
- 5.- The paint coating, specially formulated to protect and last under the most extreme conditions, is itself applied using a special process that prevents environmental contamination, making it a top-quality product in every aspect.



9983

UTILITY CART 30" X 16" X 35"



DESCRIPTION	WIDT	ГН	DEPT	ГН	HEIG	5]3	
	in	mm	in	mm	in	mm	lbs
TOTAL	30"	762	16"	410	35"	890	66
1 DRAWER	26 3/4"	679	15 1/4"	394	4 1/4"	105	
TOTAL STORAGE	29 3/4"	756	15 3/4"	400	3"	76.2	

- Two tubular side handles built directly into the frame.
- 4 x 1-inch casters, four swivel with two locking.
 Top shelf has full length piano hinges.
- Full-extension drawer with ball-bearing slides.
- · Keyed locks for added security on top compartment
- · Drawers come complete with liners.
- · Drawer labels for attachment to drawer handles.

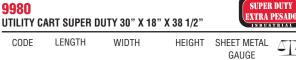


9980

9980

in mm

18" 457



in

38 1/2" 978

mm

- Surround design allows capacities of 227 kg (500 lbs).
- 5" x 12" (12.7 x 5.1 cm) wheels for easy movement.

mm

30" 762

- 22-gauge laminated steel
- . Tubular handle for easy handling.
- Top cover and center shelf.
- Two of the four wheels are fixed, while the other two can rotate 360 degrees independently.
- · Double shelves.





lbs

49.1



UTILITY CARTS

9981



UTILITY CART WITH DRAWER SUPER DUTY 33 1/4" X 17 3/4" X 37 9/16"

CODE	LENG	GTH	WID.	WIDTH		HEIG	НТ	SHEET METAL GAUGE	2]]
	in	mm	in	mm		in	mm		lbs
99181	33 1/4"	845	17 3/4"	450	37	9/16"	995	22	50.2

- 5" x 12" (12.7 x 5.1 cm) wheels for easy movement.
- 22-gauge laminated steel
- Tubular handle for easy handling.
- · Contains one wide drawer to hold tools securely.
- Two of the four wheels are fixed, while the other two can rotate 360 degrees independently.



44180

UTILITY CART 30" X 16" X 35"



CODE	LEN	IGTH	WI	DTH	HEI	GHT	SHEET METAL GAUGE	212
	in	mm	in	mm	in	mm		lbs
44180	30"	762	16"	406	35"	889	22	28.4

• 22-gauge sheet metal



TOOL BOXES

METAL BOXES

DX1

METAL BOXES

CODE	LEN	GTH	WII	DTH	HEIG	HEIGHT		
	in	mm	in	mm	in	mm	lbs	
D61	20"	510	11"	280	8 5/8"	220	5.29	
D71	23"	580	11"	280	8 5/8"	220	6.08	

- Interior plastic tool tray for optimal tool organization.
 Combined plastic and metal parts for better resistance.
 Ergonomic plastic handle.
 Steel latches and spaces for locks wich offers higher security.











URREA

HEAVY-DUTY METAL BOXES

Features:

- **1.-** Very useful for transporting selected tools from the main set, for a particular repair or assembly task.
- **2.-** Large interior space for tool storage, organization and protection.
- **3.-** Trays included for organizing sockets or tools to meet your specific needs.
- 4.- Metal safety snap with chrome coating to prevent corrosion.
- **5.-** Strong PVC-injected plastic handle, metal-reinforced at the base for a more secure grip.
- **6.-** Provided with a latching ring permitting padlock closure.
- 7.- Design includes side handles for easier transportation.
- 8.- The paint coating, specially formulated to protect and last under the most extreme conditions, is itself applied using a special process that prevents environmental contamination, making it a top-quality product in every aspect.





CODE	LENG	TH	WID	ГН	HEIG	HT	SHEET METAL GAUGE	212
	in	mm	in	mm	in	mm		lbs
D 1	11 13/16"	300	6 5/16"	160	5 11/16"	142	22	4.0
D 2	14 3/16"	360	6 5/16"	160	6 7/8"	170	22	4.8
D 3	16 1/8"	410	7 5/16"	185	7 1/2"	190	22	6.6
D 4	17 15/16"	455	7 11/16"	196	7 11/16"	190	22	6.4
D 5	20 1/16"	510	7 7/8"	200	7 7/8"	190	22	7.5
D 6	20 1/16"	510	8 11/16"	220	9 7/16"	240	22	8.8
D 7	24 5/8"	540	9 5/8"	245	9 5/8"	240	22	11.9
D 8	23 3/4"	604	10"	254	11 1/8"	282	22	16.5





















TOOL BOXES

PLASTIC BOXES

Features:

- 1. Very useful for transporting selected tools from the main set, for a particular repair or assembly task.
- 2. Large interior space for tool storage, organization and protection.
- 3. Strong PVC plastic handle.
- **4.** Tough plastic-coated snap latch(es).
- **5.** Interior tool holding tray.
- **6.** Strong but very lightweight rigid plastic structure.
- 7. The top cover of one model includes a section for holding saw disks.
- 8. The paint coating, specially formulated to protect and last under the most extreme conditions, is itself applied using a special process that prevents environmental contamination, making it a top-quality product in every aspect.



9903

PLASTIC BOX WITH 3 DRAWERS

DESCRIPTION	WID	WIDTH		ГН	HEIGHT	2]2
	in	mm	in	mm	in mm	lbs
TOTAL	23"	584	10 2/4"	265	13 2/4" 340	15
3 DRAWERS	17 3/4"	452	7 2/4"	188	2 1/4" 54	
TOTAL STORAGE		1,795	.65 INCHES ³			
CAPACITY	2	9,426 (ENTIMETER	S 3		

- "Front foot" design stabilizes box when drawers are opened.
- Large comfortable center handle and molded-in grips on sides.
- Storage pockets in cover to hold small parts while working on projects.
- Dual heavy-duty rust-resistant steel latches for total security.
- Shell of heavy-duty high impact polypropylene resins with molded-in color that will not dent or mar other surfaces.
- · Generous top storage area.
- Three durable steel drawers with full-extension slides that lock when lid is closed.



PLASTIC BOX WITH STEEL LATCHES

CODE	LENG	LENGTH		TH	HEIG	HEIGHT		
	in	mm	in	mm	in	mm	lbs	
9920	19 5/8"	500	10 7/8"	275	10 7/16"	265	5.07	
9921	25 1/2"	650	10 7/8"	275	10 7/16"	265	6.17	
9922	14.125"	360	11.43"	290	7.625"	195	5.07	



- Lighter
- Steel latches wich offers higher security.





· Plastic latches.











TOOL BOXES

990X

CODE	LENG	TH	WID	WIDTH		HEIGHT		
	in	mm	in	mm	in	mm	lbs	
9900	14 1/2"	368	7 1/2"	191	5 1/4"	133	2.0	
9901	20 1/4"	514	8 7/8"	213	8 3/8"	226	4.5	
9902	23"	584	11 3/8"	289	10 1/2"	267	6.9	









METAL DRILL BIT BOXES

These boxes are designed exclusively for storing and keeping drill bits in order; they are the right size and strength to carry bits easily without damaging or misplacing them, and can hold 13 bits from 1/16" to 1/4", 15 bits from 1/16" to 1/2", 21 bits from 1/16" to 3/8", and 29 bits from 1/16" to 1/2" in 1/64" increments

407X

CODE	LENG	iTH	WID	TH	HEIG	HT	SHEET METAL GAUGE	272
	in	mm	in	mm	in	mm		lbs
4076	5 3/4"	147	4 3/8"	111	3/4"	20	18	0.6
4077	7"	174	4 3/8"	111	1 5/8"	41	18	1.3
4078	6 3/16"	158	4 3/8"	111	1 3/8"	35	18	0.9
4079	7 5/8"	194	4 3/8"	111	2 1/8"	54	18	1.5

Stores 13 bits from 1/16" to 1/4" in 1/64" increments. 4077: Stores 15 bits from 1/16" to 1/2" in 1/32" increments. 4078: Stores 21 bits from 1/16" to 3/8" in 1/64" increments. Stores 29 bits from 1/16" to 1/2" in 1/64" increments.









METAL BOXES FOR SETS AND MULTIPLE USES

4019

METAL BOX 12 5/8" X 11 13/16" X 2 3/16" FOR PULLERS

CODE	LENGTH		WIDT	WIDTH		НT	SHEET METAL GAUGE	212
	in	mm	in	mm	in	mm		lbs
4019	12-5/8"	320	11-13/16"	300	2-3/16"	55	22	4.2



4029

METAL BOX 9 1/16" X 5 11/16" X 1 5/8" FOR PIPE FLARING TOOLS AND PIPE CUTTERS

	.,	21 0 1 1,		. •	,			
CODE	LENG	ìΤΗ	WID.	ТН	HEIGH	НТ	SHEET METAL GAUGE	272
	in	mm	in	mm	in	mm		lbs
4029	9-1/16"	230	5-11/16"	145	1-5/8"	41	22	1.3







TOOL BOXES

METAL BOX 5 1/2" X 4 1/8" X 1" FOR HEX WRENCHES

CODE	LENG	GTH	WID	TH	HEI	GHT	SHEET METAL GAUGE	272
	in	mm	in	mm	in	mm		lbs
4075	5-1/2"	140	4-1/8"	105	1"	22	26	0.7



5XXX

METAL BOXES FOR SETS AND MULTIPLE USES

CODE	LENGTH		WIDTH		HEIGI	НТ	SHEET METAL GAUGE	5]2
	in	mm	in	mm	in	mm		lbs
4725	9-5/8"	245	4-15/16"	125	1-7/16"	37	22	1.0
5396	17-15/16"	455	4-3/4"	120	4-3/4"	120	22	2.5
5493	15-5/32"	385	6-11/16"	170	1-15/16"	50	22	2.9
5495	19-1/2"	495	8-21/32"	220	1-15/16"	50	22	3.9
5496	18-11/16"	475	5-11/16"	145	3-9/16"	90	22	2.8
5696	23-5/8"	1000	9-1/4"	235	3-9/16"	90	22	6.7
5896	35-5/16"	896	30"	762	4-1/2"	115	22	12.4





















LEATHER TOOL CASES

These cases let you select the right tools for the job at hand and take them with you. An adjustable waist-belt integrated into the case makes them very practical. They are very strong and lightweight, ideal for construction and installation jobs.

2

BN1XX

CODE	WIDTH		HEIG	HT	NO. OF POCKETS	573
	in	mm	in	mm		Ibs
BN129	4 1/2"	114.3	13 1/2"	342.9	2	1.3
BN132	6 3/4"	171.4	9"	228.6	6	2.0
BN133	6 3/4"	171.4	9"	228.6	6	2.0



Code BN133

6-pocket tool case, 17.1 x 22.8 cm

Makes you more productive and lets you work safely, since you are not distracted and have your hands free while performing a repair or technical inspection.







safetystartswith

Your security is very important to URREA. We offer you tools that will facilitate your work in a safe and efficient manner.



CONTACT US

email: customerservice@urrea.com FAX: (210) 734-8715 Phone: (210) 734-8703 / (800) 366-6911





MISCELLANEOUS ORGANIZERS

TOOL CASES

These cases let you organize and transport tools conveniently, since you can roll them up so they occupy less space. Ideal for wrenches, screwdrivers, chisels, punches, and nail sets.

EXXX

CODE	FOR SETS NUMBERED	WIDTH	HEIGHT	NO. OF
		cm	cm	POCKETS
E101	2000-H 30000-R	25	30	6
E103	1200-D	45	46	14
E104	1200-FM 3000-G	45	51	15
E105	3760	14.5	31.2	3
E111	1200-H 3000-C	34	36	7
E112	1200-G 3000-D	37	40	10
E113	1100SM	36.5	55	11
E114	1200-HM 30000-RM	31.5	40	9
E122	1100-H	28	47	7
E123	1100-D	40.5	44.5	10
E124	8100-C 8100-CM	30	38	6
E127	1190-A 1190-M 3700-M	23.6	34.5	5
E130	1000-A 1000-AM	33.6	36	8
E200	9600-A	17	40	6
E202	9600-C	14	40	4
E203	9600-D	26.5	38	8
E210	9600-B 9800-A	17	50	6
E221	9200-B	17	42	6
E300	No. 3	14	22	5
E302	47-A	18.5	23.5	7
E303	No. 86-B 86-A	24	31.5	5
E307	No. 2	23.3	25	10
E404	2020-H	40.5	39.5	9
E450	5400-R	15	33	2
E552	1100G	26	40	5
E553	1200FC 1200FHD	44.6	50	16



RAIL FOR CLIPS AND SOCKETS

Lets you keep sockets organized in order by mouth and drive sizes; very practical for transporting sockets, and take up very little space. Clips are designed to hold sockets and release them easily.

258X

CODE	CLIP SIZE		RAIL	414	
	in	mm	in	mm	lbs
2584	1/2"	12.7	6"	228.6	0.3
2585	1/2"	12.7	9"	152.4	0.2



SOCKET CLIPS

CODE	DESCRIPTION
2590	FOR 1/4" SQUARE DRIVE
2591	FOR 3/8" SQUARE DRIVE
2592	FOR 1/2" SQUARE DRIVE
2593	FOR 3/4" SQUARE DRIVE









Never use tool boxes as benches or steps.



Never open more than one drawer at a time if they contain tools.



Make sure the tool box's latch is secured before moving the box.



Never use tool boxes as supports for striking or drilling objects.



Never exceed drawer capacities.



Never pull a mobile cabinet, always push to move it, and make sure that the floor underneath you is not slippery or wet from a spill.



Make sure that the brakes are applied after any movement of a mobile cabinet.



Never move a cabinet if it has parts or tools on top of it.



Make sure that all sliding shelves and drawers in the cabinet are closed before moving it.



